

## **EtraLED** EtraLED-NIC-4850 Nichia Modular Passive Star LED Heat Sink Ø48mm

#### Features VS Benefits

- \* The EtraLED-NIC-4850 Nichia Passive Star LED Heat Sinks are specifically designed for luminaires using the Nichia LED engines.
- \* Mechanical compatibility with direct mounting of the LED engines to the LED cooler and thermal performance matching the lumen packages.
- \* For spotlight and downlight designs from 400 to 1,500 lumen.
- \* Thermal resistance range Rth 5.00°C/W.
- \* Modular design with mounting holes foreseen for direct mounting of Nichia COB series.
- \* Diameter 48.0mm standard height 50.0mm, Other heights on request.
- \* Forged from highly conductive aluminum.
- Zhaga LED engine and radiator assembly is a unified future international standardization
- \* Below you find an overview of Nichia COB's and LED modules which standard fit on the srar LED heat sinks.
- \* In this way mechanical after work and related costs can be avoided, and lighting designers
- can standardize their designs on a limited number of srar LED heat sinks.



# Nichia LED Modules directly Mounting Options

Nichia COB LED modules name: NFCWL036B; NFCLL036B; NFCWL060B; NFCWL060B;

With the Zhaga Book 3 Holders: Ideal Holder:50-2100NC; TE LED Holder:2213382-2; Direct mounting with machine screws M3x6.5mm, Green indicator marks. With the LEDiL products: Lena series; CN14xx; C13xx; C12xx; Deade actions CN15wm vm

#### Nichia COB LED modules name:

NVCWL024Z; NVCLL024Z; NVNWS007Z; NJCWS024Z;

With the Zhaga Book 11 Holders: BJB holder:47.319.6180.50; TE LED Holder:2213118-1; Direct mounting with machine screws M3x8mm, Red indicator marks. With the LEDiL products: Lena series: CN14xxx; C13xxx; C12xxx; Ronda series: FN15xxx-xx;







### **EtraLED** EtraLED-NIC-4850 Nichia Modular Passive Star LED Heat Sink Ø48mm

### **Mounting Options and Drawings & Dimensions**

3

Example:EtraLED-NIC-4850-B-1,2 Example:EtraLED-NIC-48

#### Notes:

- Mentioned models are an extraction of full product range.
- For specific mechanical adaptations please contact MingfaTech.

- MingfaTech reserves the right to change products or specifications without prior notice.

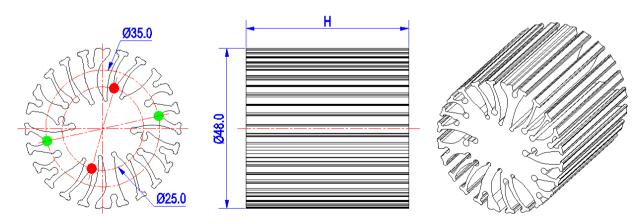
means option 1 and 2 combined

details Combinations available

Ex.order code - 12

Mounting Options - see graphics for

LEDiL products MOUNTING THREAD THREAD HOLE Module type Holder NO. THREAD OPTION DEPTH DISTANCE Lena series Ronda series Ν None None None None None None BJB Holder NVCWL024Z; 47.319.6180.50 NVCLL024Z; 25.0mm/ 2-@180° 1 M3 6.5mm NVNWS007Z; (Zhaga book 11) TE Holder CN14xxx; NJCWS024Z; 2213118-1 C13xxx; FN15xxx-xx Ideal Holder NFCWL036B; C12xxx; 50-2100NC 35.0mm/ 2-@180° NFCLL036B: 2 M3 6.5mm NFCWL060B: TE Holder (Zhaga book 3) NFCLL060B; 2213382-2



Tel:+86-769-39023131 Fax:+86-(020)28819702 ext:22122 Email:sales@mingfatech.com Http://www.heatsinkled.com Http://www.mingfatech.com





# **EtraLED** EtraLED-NIC-4850 Nichia Modular Passive Star LED Heat Sink Ø48mm

#### The product deta table

EtraLED	Model No.	EtraLED-NIC-4850
	Heatsink Size	Ф48хH50mm
	Heatsink Material	AL6063-T5
	Finish	Black Anodized
	Weight (g)	134.0
	Dissipated power (Ths-amb,50°C)	10.0 (W)
	Cooling surface area (mm <sup>2</sup> )	36868
	Thermal Resistance (Rhs-amb)	5.0 (°C/W)

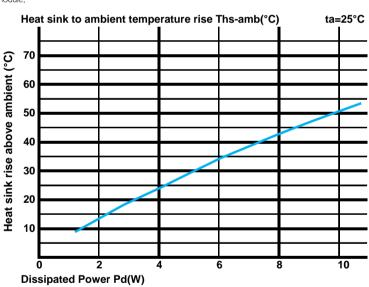
#### The thermal data table

\* Please be aware the dissipated power Pd is not the same as the electrical power Pe of a LED module.

\*To calculate the dissipated power please use the following formula:  $Pd = Pe \times (I - \eta L)$ .

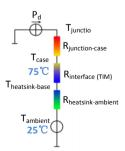
Pd - Dissipated power ; Pe - Electrical power ;  $\eta L$  = Light effciency of the LED module;

Pd = Pe x (1-ηL)		Heat sink to ambient thermal resistance Rhs-amb (°C/W)	Heat sink to ambient temperature rise Ths-amb (°C)
		EtraLED-NIC-4850	
Dissipated Power Pd(W)	2.0	6.50	13.0
	4.0	6.00	24.0
	6.0	5.67	34.0
	8.0	5.38	43.0
	10.0	5.00	50.0



\*The aluminum substrate side of the package outer shell is thermally connected to the heat sink via TIM (Thermal interface material). MingFa recommends the use of a high thermal conductive interface between the LED module and the LED cooler.

Either thermal grease, A thermal pad or a phase change thermal pad thickness 0.1-0.15mm is recommended.



\*Thermal resistance is a heat property and a measurement of a temperature difference by which an object or material resists a heat flow. Geometric shapes are different, the thermal resistance is different. Formula:  $\theta = (Ths - Ta)/Pd$ 

 $\theta\,$  - Thermal Resistance [°C/W] ;  $\,$  Ths - Heatsink temperature ;  $\,$  Ta - Ambient temperature ;

\*The thermal resistance between the junction section of the light-emitting diode and the aluminum substrate side of the package outer shell is  $R_{junction-case}$ , the thermal resistance of the TIM outside the package is  $R_{interface}$  (TIM) [°C/W], the thermal resistance with the heat sink is  $R_{heatsink-ambient}$  [°C/W], and the ambient temperature is  $T_{ambient}$  [°C].

\*Thermal resistances outside the package  $R_{interface (TIM)}$  and  $R_{heatsink-ambient}$  can be integrated into the thermal resistance  $R_{case-ambient}$  at this point. Thus, the following formula is also used:  $T_{junction}=(R_{yunction-case}+R_{case-ambient})\cdot Pd+T_{ambient}$ 

Tel:+86-769-39023131 Fax:+86-(020)28819702 ext:22122 Email:sales@mingfatech.com Http://www.heatsinkled.com Http://www.mingfatech.com

