

Tel:+86-769-39023131 Fax:+86-(020)28819702 ext:22122 Email:sales@mingfatech.com Http://www.heatsinkled.com Http://www.mingfatech.com





GooLED-CIT-8665 Pin Fin Heat Sink Ø86.5mm for Citizen

**Mounting Options and Drawings & Dimensions** 

3

Example:GooLED-CIT-8665-B-1,2 Example:GooLED-CIT-86 1 Height (mm) Anodising Color B-Black C-Clear Z-Custom

## Notes:

- Mentioned models are an extraction of full product range.

- For specific mechanical adaptations please contact MingfaTech.

means option 1 and 2 combined

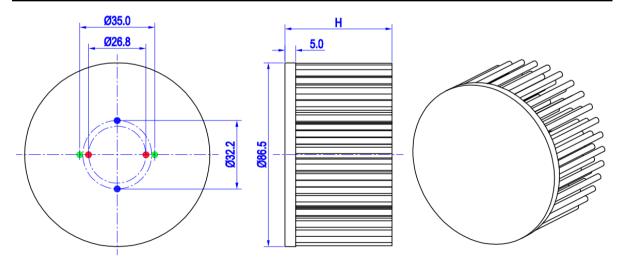
details Combinations available

Ex.order code - 12

Mounting Options - see graphics for

- MingfaTech reserves the right to change products or specifications without prior notice.

MOUNTING	Module type	Holder NO.	LEDiL products		THREAD	THREAD	THREAD HOLE
OPTION			Olivia series	Ronda series	INKEAD	DEPTH	DISTANCE
1	CLU036; CLU038 CLU721; CLU711	/	FN14637-S	FN15xxx-xx;	M3	6.5mm	26.8mm/ 2-@180°
2	CLU046; CLU048 CLU731	/	/	/	МЗ	6.5mm	32.2mm/ 2-@180°
3		BJB Holder 47.319.2030.50	/	/	MЗ	6.5mm	35.0mm/ 2-@180° (Zhaga book 3)
		AAG.STUCCHI 8102-G2					
	CLU036; CLU038 CLU721; CLU711	BJB Holder 47.319.2021.50	FN14637-S	FN15xxx-xx;			
		AAG.STUCCHI 8101-G2					



Tel:+86-769-39023131 Fax:+86-(020)28819702 ext:22122 Email:sales@mingfatech.com Http://www.heatsinkled.com Http://www.mingfatech.com





## GooLED-CIT-8665 Pin Fin Heat Sink Φ86.5mm for Citizen

## The product deta table

GooLED	Model No.	GooLED-CIT-8665		
	Heatsink Size	Ф86.5хН65mm		
	Heatsink Material	AL1070		
	Finish	Black Anodized		
	Weight (g)	293.0		
	Dissipated power (Ths-amb,50°C)	32.0 (W)		
	Cooling surface area (mm <sup>2</sup> )	95583		
	Thermal Resistance (Rhs-amb)	1.56 (°C/W)		

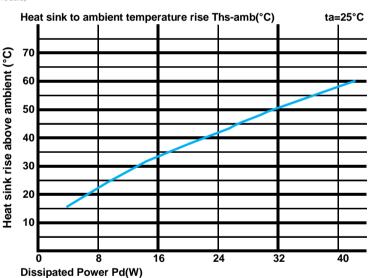
## The thermal data table

\* Please be aware the dissipated power Pd is not the same as the electrical power Pe of a LED module.

\*To calculate the dissipated power please use the following formula:  $Pd = Pe \times (1 - \eta L)$ .

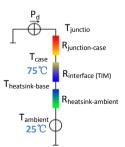
Pd - Dissipated power ; Pe - Electrical power ;  $\eta L$  = Light effciency of the LED module;

Pd = Pe x (1-ηL)		Heat sink to ambient thermal resistance Rhs-amb (°C/W)	Heat sink to ambient temperature rise Ths-amb (°C)	
		GooLED-CIT-8665		
Dissipated Power Pd(W)	8.0	2.75	22.0	
	16.0	2.13	34.0	
	24.0	1.75	42.0	
	32.0	1.56	50.0	
	40.0	1.45	58.0	



\*The aluminum substrate side of the package outer shell is thermally connected to the heat sink via TIM (Thermal interface material). MingFa recommends the use of a high thermal conductive interface between the LED module and the LED cooler.

Either thermal grease, A thermal pad or a phase change thermal pad thickness 0.1-0.15mm is recommended.



\*Thermal resistance is a heat property and a measurement of a temperature difference by which an object or material resists a heat flow. Geometric shapes are different, the thermal resistance is different. Formula:  $\theta = (Ths - Ta)/Pd$ 

heta - Thermal Resistance [°C/W] ; Ths - Heatsink temperature ; Ta - Ambient temperature ;

\*The thermal resistance between the junction section of the light-emitting diode and the aluminum substrate side of the package outer shell is R<sub>junction-case</sub>, the thermal resistance of the TIM outside the package is R<sub>interface (TIM)</sub> [°C/W], the thermal resistance with the heat sink is  $R_{heatsink-ambient}$  [°C/W], and the ambient temperature is  $T_{ambient}$  [°C].

\*Thermal resistances outside the package  $R_{\text{interface (TIM)}}$  and  $R_{\text{heatsink-ambient}}$  can be integrated into the thermal resistance  $\mathsf{R}_{\text{case-ambient}}$  at this point. Thus, the following formula is also used:  $T_{junction} = (R_{junction-case} + R_{case-ambient}) \cdot Pd + T_{ambient}$ 

Tel:+86-769-39023131 Fax:+86-(020)28819702 ext:22122 Email:sales@mingfatech.com Http://www.heatsinkled.com Http://www.mingfatech.com

